The	attached	document	was	submitted	to	the
Was	hoe Coun	ty Board o	f Cor	nmissioner	s du	ring
the n	neeting hel	d on	118			•
by _	Dearra	Spikula				_
for A	Agenda Iter	n No. <u>4</u>				
and i	included he	ere pursuant	to NF	RS 241.020(	8).	



#### **WASHOE COUNTY**

Integrity Communication Service www.washoecounty.us

### STAFF REPORT BOARD MEETING DATE: November 13, 2018

DATE: Monday, November 12, 2018

**TO:** Board of County Commissioners

FROM: Deanna Spikula, Registrar of Voters

(775) 328-3674, dspikula@washoecounty.us

THROUGH: Christine Vuletich, Assistant County Manager

(775-328-2016), cvuletich@washoecounty.us

SUBJECT: Declaration of Canvass of the Vote and Order for 2018 General Election

per NRS 293.387. Registrar of Voters (All Commission Districts)

#### **SUMMARY**

Declaration of Canvass of the Vote and Order for 2018 General Election per NRS 293.387.

Washoe County Strategic Objective supported by this item: Regional and Community Leadership

#### PREVIOUS ACTION

No previous action has been taken on this item.

#### **BACKGROUND**

NRS 293.387 requires the Board of County Commissioners to canvass the returns from elections held in the county. During this public meeting, the Board has the opportunity for a review of the election results and note any errors within the election results. After the Board is satisfied, it can declare the results presented represents the true vote cast. After the returns are canvassed, the Board has the duty to direct the Washoe County Registrar of Voters to enter upon the records of the county an abstract of the result containing the number of votes cast for each candidate and to have the Registrar certify the abstract. Approving the attached order satisfies that duty.

#### **FISCAL IMPACT**

There is no fiscal impact for this item.

11-13-18 BCC #44

Deanna Spetonia

#### **RECOMMENDATION**

It is recommended that the Board of County Commissioners approve the proposed Declaration of Canvass of the Vote and Order for the 2018 General Election.

#### **POSSIBLE MOTION**

Should the Board agree with staff's recommendation, a possible motion would be "move to approve the proposed Declaration of Canvass of the Vote and Order for the 2018 General Election."

## Washoe County Board of County Commissioners Declaration of Canvass of Vote and Order

WHEREAS, an election was held in Washoe County on November 6, 2018;

WHEREAS, the Washoe County Board of County Commissioners has convened a duly noticed public meeting on November 13, 2018 to canvass the vote of that election;

**NOW THEREFORE**, pursuant to NRS 293 of the Nevada Revised Statutes and NRS 293.032 and NRS 293.387 in particular, the Washoe County Board of County Commissioners determines, declares and orders as follows:

- 1. A review of the election results has been made by which any errors within the election results, if there were any, could be officially noted.
- 2. No clerical errors were discovered from the canvass and no resulting changes in the vote are necessary.
- 3. The official election results are hereby declared and the result declared represents the true votes cast.
- 4. The Washoe County Registrar of Voters is directed to enter upon the record of the Board an abstract of the results containing the number of votes cast for each candidate and shall certify the abstract.
- 5. Pursuant to this order hereby entered in the minutes of the Board, the Registrar shall copy the certified abstract and make a mechanized report of the abstract in compliance with regulations adopted by the Secretary of State and transmit them to the Secretary of State within seven working days after the election.

ADOPTED this 13th day of	November, 2018, by the following vote:
AYES:	
NAYS:	
ABSENT:	
ABSTAIN:	
	Marsha Berkbigler, Chair Washoe County Commission
ATTEST:	
Nancy Parent, County Clerk	

### **Election Summary Report**

General Election Washoe County November 06, 2018 Official Final Results

Elector Group	Counting Group	Ballots	Voters	Registered Voters	Turnout
Total	Election Day	128,220	64,112		23.81%
	Absentee	38,246	19,213	A service of the serv	7.14%
	Early Vote	210,028	105,016	Local Property of the Control of the	39.01%
	Mail-In Ballot	963	483		0.18%
	Total	377,457	188,824	269,236	70.13%

Precincts Reported: 557 of 557 (100.00%)

Registered Voters: 188,824 of 269,236 (70.13%)

Ballots Cast: 377,457

#### **UNITED STATES SENATE (Vote for 1)**

Precincts Reported: 557 of 557 (100.00%)

		Total	
Times Cast Undervotes		188,824 / 269,236	70.13%
		597	100000000000000000000000000000000000000
Candidate	Party	Total	
Bakari, Kamau A.	IAP	1,184	0.63%
Hagan, Tim	LPN	1,716	0.91%
Heller, Dean	REP	86,988	46.21%
Michaels, Barry	NPP	1,682	0.89%
Rosen, Jacky	DEM	93,828	49.85%
None Of These Candidates	NP	2,829	1.50%
Total Votes		188,227	
		Total	

#### REPRESENTATIVE IN CONGRESS, DISTRICT 2 (Vote for 1)

		Total	
Times Cast Undervotes		188,824 / 269,236	70.13%
		3,256	
Candidate	Party	Total	
Amodei, Mark E.	REP	94,862	51.12%
Koble, Clint	DEM	90,706	48.88%
Total Votes		185,568	*****
		Total	

#### **GOVERNOR (Vote for 1)**

Precincts Reported: 555 of 555 (100.00%)

	Total	
Times Cast	188,814 / 269,234	70.13%
Undervotes	715	

Candidate	Party	Total	
Best, Russell	IAP	1,961	1.04%
Bundy, Ryan	NPP	1,742	0.93%
Laxalt, Adam Paul	REP	87,226	46.37%
Lord, Jared	LPN	1,816	0.97%
Sisolak, Steve	DEM	91,684	48.74%
None Of These Candidates	NP	3,669	1.95%
Total Votes		188,098	

Total

### LIEUTENANT GOVERNOR (Vote for 1)

Precincts Reported: 555 of 555 (100.00%)

	Total	
Times Cast	188,814 / 269,234	70.13%
Undervotes	2,038	

Candidate	Party	Total	
Hansen, Janine	IAP	4,977	2.66%
Marshall, Kate	DEM	95,213	50.98%
Roberson, Michael	REP	80,797	43.26%
Uehling, Ed	NPP	1,627	0.87%
None Of These Candidates	NP	4,162	2.23%
Total Votes		186,776	

Total

#### SECRETARY OF STATE (Vote for 1)

Precincts Reported: 555 of 555 (100.00%)

	Total	
Times Cast	188,814 / 269,234	70.13%
Undervotes	1,805	

Candidate	Party	Total	
Araujo, Nelson	DEM	90,350	48.31%
Cegavske, Barbara K.	REP	91,787	49.08%
None Of These Candidates	NP	4,872	2.61%
Total Votes		187,009	

Total

#### STATE TREASURER (Vote for 1)

Precincts Reported: 555 of 555 (100.00%)

	Total	
Times Cast	188,814 / 269,234	70.13%
Undervotes	2,486	

Candidate	Party	Total	
Beers, Bob	REP	88,548	47.52%
Conine, Zach	DEM	86,749	46.56%
Hoge, Bill	IAP	5,206	2.79%
None Of These Candidates	NP	5,825	3.13%
Total Votes		186,328	

Total

#### STATE CONTROLLER (Vote for 1)

Precincts Reported: 555 of 555 (100.00%)

	Total	
Times Cast	188,814 / 269,234	70.13%
Undervotes	2,658	

Candidate	Party	Total	
Byrne, Catherine	DEM	91,766	49.30%
Knecht, Ron	REP	88,077	47.31%
None Of These Candidates	NP	6,313	3.39%
Total Votes	O Control of the Cont	186,156	and the state of t

Total

#### ATTORNEY GENERAL (Vote for 1)

Precincts Reported: 555 of 555 (100.00%)

	Total	
Times Cast	188,814 / 269,234	70.13%
Undervotes	1,950	

Candidate	Party	Total	
Duncan, Wes	REP	89,826	48.07%
Ford, Aaron	DEM	83,971	44.94%
Hansen, Joel F.	IAP	7,586	4.06%
None Of These Candidates	NP	5,481	2.93%
Total Votes		186,864	

Total

#### STATE SENATE DISTRICT 13 (Vote for 1)

Precincts Reported: 119 of 119 (100.00%)

		Total	
Times Cast		41,910 / 68,662	61.04%
Undervotes	The state of the s	3,416	
Candidate	Party	Total	
Ratti, Julia	DEM	27,079	70.35%
Young, Charlene Y.	IAP	11,415	29.65%
Total Votes		38,494	
		Total	

#### STATE SENATE DISTRICT 14 (Vote for 1)

Precincts Reported: 132 of 132 (100.00%)

		Total	
Times Cast	And a constitution of the	42,795 / 59,206	72.28%
Undervotes	90000000000000000000000000000000000000	844	
Candidate	Party	Total	
Boszak, Wendy	DEM	18,347	43.73%
Hansen, Ira	REP	23,604	56.27%
Total Votes		41,951	
		Total	

#### STATE SENATE DISTRICT 16 (Vote for 1)

Precincts Reported: 113 of 113 (100.00%)

		Total	
Times Cast		43,777 / 57,761	75.79%
Undervotes		1,078	
Candidate	Party	Total	
Davis-Hersey, Tina	DEM	17,645	41.32%
Kieckhefer, Ben	REP	23,813	55.77%
Wagner, John	IAP	1,241	2.91%
Total Votes		42,699	

#### STATE ASSEMBLY DISTRICT 24 (Vote for 1)

Precincts Reported: 46 of 46 (100.00%)

		Total	
Times Cast	and a second	20,563 / 35,035	58.69%
Undervotes	Para de la constanta de la con	3,933	
Candidate	Party	Total	
Peters, Sarah	DEM	16,630	100.00%
Total Votes		16,630	

#### STATE ASSEMBLY DISTRICT 25 (Vote for 1)

Precincts Reported: 113 of 113 (100.00%)

	Total	
Times Cast	35,414 / 46,940	75.45%
Undervotes	874	

Candidate	Party	Total	
Shorts, Gregory J.	DEM	14,157	40.99%
Tolles, Jill	REP	20,383	59.01%
Total Votes		34,540	

Total

#### STATE ASSEMBLY DISTRICT 26 (Vote for 1)

Precincts Reported: 93 of 93 (100.00%)

	Total	
Times Cast	37,529 / 49,910	75.19%
Undervotes	997	

Candidate	Party	Total	
Joseph, June	DEM	15,581	42.65%
Krasner, Lisa	REP	20,951	57.35%
Total Votes	u Lucy <sub>res</sub> go, ya man <sup>u</sup> da isaya <sub>ku</sub> asan gaga mangaga mga mananan mananan mananan da isah 100 da matah matah matah mananan da isah 100 da matah	36,532	
			1

Total

### STATE ASSEMBLY DISTRICT 27 (Vote for 1)

Precincts Reported: 78 of 78 (100.00%)

	Total	
Times Cast	24,918 / 36,665	67.96%
Undervotes	6,508	

Candidate	Party	Total	
Benitez-Thompson, Teresa	DEM	18,410	100.00%
Total Votes		18,410	

Total

Total

### STATE ASSEMBLY DISTRICT 30 (Vote for 1)

Precincts Reported: 73 of 73 (100.00%)

Total Votes		16,205	
Sprinkle, Michael	DEM	16,205	100.00%
Candidate	Party	Total	
Undervotes		5,142	W
Times Cast		21,347 / 33,627	63.48%
		Total	

#### STATE ASSEMBLY DISTRICT 31 (Vote for 1)

Precincts Reported: 70 of 70 (100.00%)

Times Cast	aa Le que constitue de la cons	29,502 / 41,103	71.78%
Undervotes		499	
Candidate	Party	Total	
Daly, Richard "Skip"	DEM	15,054	51.90%
Dickman, Jill Ann	REP	13,949	48.10%
Total Votes		29,003	

#### STATE ASSEMBLY DISTRICT 32 (Vote for 1)

Precincts Reported: 62 of 62 (100.00%)

		Total	
Times Cast Undervotes		13,293 / 18,103	73.43%
		302	
Candidate	Party	Total	5.
Hansen, Alexis M.	REP	8,500	65.43%
Povilaitis, Paula	DEM	4,491	34.57%
Total Votes		12,991	***************************************
		Total	

#### STATE ASSEMBLY DISTRICT 40 (Vote for 1)

Precincts Reported: 20 of 20 (100.00%)

		Total	
Times Cast		6,248 / 7,851	79.58%
Undervotes		195	
Candidate	Party	Total	
Kramer, Al	REP	3,731	61.64%
Zemke, Autumn	DEM	2,322	38.36%
Total Votes		6,053	
		Total	

#### COUNTY COMMISSION, DISTRICT 2 (Vote for 1)

Precincts Reported: 118 of 118 (100.00%)

		Total	
Times Cast Undervotes		44,312 / 59,278	74.75%
		1,341	
Candidate	Party	Total	
Lucey, Bob	REP	23,331	54.29%
Wolgast, Stephen	DEM	19,640	45.71%
Total Votes		42,971	

#### COUNTY COMMISSION, DISTRICT 3 (Vote for 1)

Precincts Reported: 86 of 86 (100.00%)

		Total	
Times Cast		23,218 / 41,937	55.36%
Undervotes		801	
Candidate	Party	Total	
Johnson, Bill	REP	7,091	31.63%
Jung, Kitty K.	DEM	15,326	68.37%
Total Votes		22,417	

Total

### COUNTY COMMISSION, DISTRICT 5 (Vote for 1)

Precincts Reported: 161 of 161 (100.00%)

		Total	
Times Cast		34,262 / 50,239	68.20%
Undervotes	an diameter	895	
Candidate	Party	Total	
Herman, Jeanne	REP	17,309	51.87%
Judd, Lindsy	DEM	16,058	48.13%
Total Votes		33,367	
		Total	10.05

#### COUNTY ASSESSOR (Vote for 1)

Precincts Reported: 555 of 555 (100.00%)

		Total	
Times Cast Undervotes		188,814 / 269,234	70.13%
		5,833	
Candidate	Party	Total	
Clark, Michael E.	REP	91,758	50.15%
Evans, Hugh "Chip"	DEM	91,222	49.85%
Total Votes		182,980	
		Total	

#### **COUNTY CLERK (Vote for 1)**

Precincts Reported: 555 of 555 (100.00%)

		Total	
Times Cast Undervotes		188,814 / 269,234	70.13%
		6,911	
Candidate	Party	Total	
Parent, Nancy	REP	100,689	55.35%
Tudorache, Emil	DEM	81,214	44.65%
Total Votes		181,903	

Total

#### **DISTRICT ATTORNEY (Vote for 1)**

Precincts Reported: 555 of 555 (100.00%)

Times Cast		188,814 / 269,234	70.13%
Undervotes		45,431	
Candidate	Party	Total	The second
Hicks, Chris	REP	143,383	100.00%
Total Votes		143,383	

#### PUBLIC ADMINISTRATOR (Vote for 1)

Precincts Reported: 555 of 555 (100.00%)

		Total	
Times Cast		188,814 / 269,234	70.13%
Undervotes		6,673	
Candidate	Party	Total	
Cavallo, Don	REP	96,252	52.84%
Prothro, Verita Black	DEM	85,889	47.16%
Total Votes		182,141	

#### **COUNTY RECORDER (Vote for 1)**

Precincts Reported: 555 of 555 (100.00%)

		Total	
Times Cast		188,814 / 269,234	70.13%
Undervotes		7,095	
Candidate	Party	Total	
Burtness, Lawrence	REP	87,166	47.97%
Work, Kalie	DEM	94,553	52.03%
Total Votes		181,719	
		Total	

#### **COUNTY TREASURER (Vote for 1)**

		Total	
Times Cast		188,814 / 269,234	70.13%
Undervotes		7,159	
Candidate	Party	Total	
Buehler, Matthew R.	DEM	85,737	47.20%
Davis, Tammi	REP	95,918	52.80%
Total Votes		181,655	

#### CONSTABLE, INCLINE VILLAGE (Vote for 1)

Precincts Reported: 18 of 18 (100.00%)

Times Cast		5,402 / 7,492	72.10%
Undervotes		1,298	
Candidate	Party	Total	
Keller, Hans R.	REP	4,104	100.00%
Total Votes		4,104	

### JUSTICE OF THE SUPREME COURT, SEAT C (Vote for 1)

Precincts Reported: 555 of 555 (100.00%)

	Total	
	188,814 / 269,234	70.13%
	17,650	
Party	Total	
NP	91,264	53.32%
NP	45,306	26.47%
NP	34,592	20.21%
	171,162	
	NP NP	188,814 / 269,234 17,650 Party Total NP 91,264 NP 45,306 NP 34,592

### JUSTICE OF THE SUPREME COURT, SEAT F (Vote for 1)

188,814 / 269,234 70.1	70.13%
24,364	
Total	
126,062	76.66%
38,388	23.34%
164,450	
	24,364  Total  126,062  38,388

#### JUSTICE OF THE SUPREME COURT, SEAT G (Vote for 1)

Precincts Reported: 555 of 555 (100.00%)

		Total	
Times Cast		188,814 / 269,234	70.13%
Undervotes		16,300	
Candidate	Party	Total	
Harter, Mathew	NP	47,214	27.37%
Stiglich, Lidia	NP	94,920	55.02%
None Of These Candidates	NP	30,377	17.61%
Total Votes		172,511	
		Total	

#### DISTRICT COURT JUDGE, DEPARTMENT 1 (Vote for 1)

Precincts Reported: 555 of 555 (100.00%)

		Total	
Times Cast		188,814 / 269,234	70.13%
Undervotes		40,492	
Candidate	Party	Total	
Drakulich, Kathleen M.	NP	148,322	100.00%
Total Votes	de ja ja ja de nagyaminima de liju dina nama da panan dinandi pad 5 jili dinih di dilaji di di 100 000 000 000	148,322	

### DISTRICT COURT JUDGE, DEPARTMENT 2, FAMILY COURT (Vote for 1)

Precincts Reported: 555 of 555 (100.00%)

		Total	
Times Cast	#T000FFFFFFFFFFFFFFFFFFFFFFFFFFFFFFFFFF	188,814 / 269,234	70.13%
Undervotes		35,316	
Candidate	Party	Total	
Bushur, Aaron	NP	63,820	41.58%
Grossman, Dixie	NP	89,678	58.42%
Total Votes		153,498	

#### DISTRICT COURT JUDGE, DEPARTMENT 7 (Vote for 1)

		Total	
Times Cast		188,814 / 269,234	70.13%
Undervotes		46,805	
Candidate	Party	Total	
Walker, Egan	NP	142,009	100.00%
Total Votes		142,009	

#### DISTRICT COURT JUDGE, DEPARTMENT 8 (Vote for 1)

Precincts Reported: 555 of 555 (100.00%)

Times Cast		188,814 / 269,234	70.13%
Undervotes	tick filler file fille fill for the major well relatives and the major major and proves anything we still any	46,494	70.1370
Candidate	Party	Total	
Breslow, Barry	NP	142,320	100.00%
Total Votes		142,320	

#### SCHOOL BOARD TRUSTEE, DISTRICT B (Vote for 1)

Precincts Reported: 80 of 80 (100.00%)

Times Cast		32,383 / 48,087	67.34%
Undervotes		6,140	
Candidate	Party	Total	
Minetto, Ellen	NP	16,127	61.45%
Vanderwell, Dian	NP	10,116	38.55%
Total Votes		26,243	

#### SCHOOL BOARD TRUSTEE, DISTRICT C (Vote for 1)

Precincts Reported: 134 of 134 (100.00%)

		Total	
Times Cast	The state of the s	37,307 / 53,290	70.01%
Undervotes		5,103	
Candidate	Party	Total	
Caudill, Andrew Benjamin	NP	16,892	52.45%
Feemster, Debra Smith	NP	15,312	47.55%
Total Votes		32,204	

#### SCHOOL BOARD TRUSTEE, DISTRICT F AT-LARGE (Vote for 1)

Precincts Reported: 258 of 258 (100.00%)

	Total	
	87,435 / 127,353	68.66%
Undervotes		
Party	Total	
NP	39,313	54.46%
NP	32,870	45.54%
	72,183	
COORDINATE OF THE PROPERTY OF	NP	87,435 / 127,353 15,252 Party Total NP 39,313 NP 32,870

#### INCLINE VILLAGE GENERAL IMPROVEMENT DISTRICT (Vote for 2)

Precincts Reported: 10 of 10 (100.00%)

		Total	
Times Cast		5,398 / 7,487	72.10%
Undervotes		1,558	
Candidate	Party	Total	
Callicrate, Tim G.	NP	2,293	24.82%
Schmitz, Sara	NP	2,279	24.67%
Simonian, Bruce Edward	NP	2,224	24.07%
Wong, Kendra W.	NP	2,442	26.43%
Total Votes		9,238	
		Total	

### PALOMINO VALLEY GENERAL IMPROVEMENT DISTRICT (Vote for 4)

Precincts Reported: 5 of 5 (100.00%)

		Total	
Times Cast		787 / 1,015	77.54%
Undervotes		1,091	
Candidate	Party	Total	
Currivan, James	NP	373	18.13%
Dennis, Greg	NP	455	22.12%
Johnson, Larry J.	NP	450	21.88%
Otto, Donald	NP	406	19.74%
Rhodes, Zachary	NP	373	18.13%
Total Votes		2,057	
		Total	

#### SUN VALLEY GENERAL IMPROVEMENT DISTRICT (Vote for 2)

Precincts Reported: 20 of 20 (100.00%)

		Total	
Times Cast	and the second	4,361 / 7,473	58.36%
Undervotes	anceluration	2,481	
Candidate	Party	Total	
Ainsworth, Sandra	NP	2,026	32.46%
Dutra, Suzanne	NP	1,203	19.28%
Rider, Michael	NP	1,472	23.59%
Severt, Susan	NP	1,540	24.68%
Total Votes		6,241	
		Total	

#### **VERDI TV DISTRICT (Vote for 3)**

Precincts Reported: 35 of 35 (100.00%)

	Total	
Times Cast	7,978 / 9,811	81.32%
Undervotes	11,306	A

Candidate	Party	Total	
Bein, Richard	NP	1,881	14.90%
Comer, Bruce	NP	2,165	17.14%
Horton, Hud	NP	2,798	22.16%
Unsworth, Robert	NP	1,400	11.09%
Zunino, Nancy E.	NP	4,384	34.72%
Total Votes		12,628	

Total

#### **SHERIFF** (Vote for 1)

Precincts Reported: 555 of 555 (100.00%)

		Total	koja ni
Times Cast		188,814 / 269,234	70.13%
Undervotes		19,797	
Candidate	Party	Total	
Balaam Darin	NP	91.637	54.22%

Candidate	Party	IOlai	
Balaam, Darin	NP	91,637	54.22%
Howe, Heidi	NP	77,380	45.78%
Total Votes		169,017	

Total

#### CITY OF RENO MAYOR (Vote for 1)

Precincts Reported: 217 of 217 (100.00%)

	Total	
Times Cast	96,766 / 142,212	68.04%
Undervotes	7,502	

Candidate	Party	Total	
Lorton, Eddie	NP	31,684	35.49%
Schieve, Hillary	NP	57,580	64.51%
Total Votes		89,264	

#### RENO CITY COUNCIL, WARD 2 (Vote for 1)

Precincts Reported: 52 of 52 (100.00%)

Times Cast Undervotes		24,087 / 33,412	72.09%
		3,213	
Candidate	Party	Total	
Duerr, Naomi	NP	12,777	61.21%
Lawrence, Joe	NP	8,097	38.79%
Total Votes	line and the second	20,874	

#### RENO CITY COUNCIL, WARD 4 (Vote for 1)

Precincts Reported: 40 of 40 (100.00%)

Times Cast Undervotes		14,353 / 23,537	60.98%
		1,862	
Candidate	Party	Total	
McKenzie, Paul D.	NP	5,340	42.75%
Weber, Bonnie NP		7,151	57.25%
Total Votes		12,491	

#### RENO CITY ATTORNEY (Vote for 1)

Precincts Reported: 217 of 217 (100.00%)

Times Cast Undervotes		96,766 / 142,212	68.04%
		18,751	
Candidate	Party	Total	
Hall, Karl S.	NP	41,216	52.83%
Kadlic, John J.	NP	36,799	47.17%
Total Votes		78,015	

#### STATE QUESTION NO. 1 (Vote for 1)

		Total	
Times Cast		188,633 / 269,234	70.06%
Undervotes		4,579	
Candidate	Party	Total	1 67
YES		111,233	60.44%
NO	and the same of th	72,820	39.56%
Total Votes		184,053	

#### STATE QUESTION NO. 2 (Vote for 1)

Precincts Reported: 555 of 555 (100.00%)

Times Cast	188,633 / 269,234	70.06%
Undervotes	3,949	
Candidate Party	Total	
YES	97,396	52.74%
NO	87,288	47.26%
Total Votes	184,684	

#### STATE QUESTION NO. 3 (Vote for 1)

Precincts Reported: 555 of 555 (100.00%)

		Total	
Times Cast		188,633 / 269,234	70.06%
Undervotes		2,140	
Candidate	Party	Total	
YES		41,931	22.48%
NO		144,562	77.52%
Total Votes		186,493	

#### STATE QUESTION NO. 4 (Vote for 1)

Precincts Reported: 555 of 555 (100.00%)

	Total	
Times Cast	188,633 / 269,234	70.06%
Undervotes	4,901	
Candidate Par	ty Total	
YES	111,231	60.54%
NO	72,501	39.46%
Total Votes	183,732	

#### STATE QUESTION NO. 5 (Vote for 1)

Precincts Reported: 555 of 555 (100.00%)

	Total	
Times Cast	188,633 / 269,234	70.06%
Undervotes	3,525	

Candidate	Party To	otal
YES	101,1	27 54.63%
NO	83,9	981 45.37%
Total Votes	185,1	

Total

#### STATE QUESTION NO. 6 (Vote for 1)

Precincts Reported: 555 of 555 (100.00%)

	Total	
Times Cast	188,633 / 269,234	70.06%
Undervotes	4,397	

Candidate	Party Total	
YES	101,457	55.07%
NO	82,779	44.93%
Total Votes	184,236	

Total

#### WC - 1 (Vote for 1)

Precincts Reported: 555 of 555 (100.00%)

	Total	
Times Cast	188,633 / 269,234	70.06%
Undervotes	7,187	

Total Votes	181,446	
NO	124,468	68.60%
YES	56,978	31.40%
Candidate Party	Total	

Total

#### **SP-1 (Vote for 1)**

Precincts Reported: 75 of 75 (100.00%)

Undervotes	1,561	
Times Cast	38,352 / 55,233	69.44%
	Total	

Candidate Party	Total	1000
YES	29,906	81.29%
NO	6,885	18.71%
Total Votes	36,791	

Total



### **2018 GENERAL ELECTION**

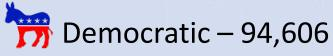


November 6, 2018



#### **ELECTION STATISTICS**

- 269,236 Registered Voters All-time high!
  - 4,435 more than in the 2016 General (264,801)
  - 43,891 more than in the 2014 Mid-Term General (225,345)



➤ Minor Party and Nonpartisans — 74,848

$$>$$
 TOTAL = 269,236



#### **ELECTION STATISTICS**

TOTAL TURNOUT – 188,824 (70.13%)

**Comparisons:** 

2016 General Election: 210,287 (79.41%)

2014 General Election: 116,335 (51.63%)


### **TOTAL TURNOUT by Tally Type**

- **► Early Voters 105,016 (39.01%)**
- ➤ Absentee Voter 19,213 (7.14%)
- ➤ Mail-In Voters 483 (0.18%)
- ➤ Election Day Voters 64,112 (23.81%)



### **Equipment and Poll Workers**

- Total of 1027 ICX Prime Voting Tablets used
  - 215 for Early Voting
  - 812 Election Day
- 447 poll workers hired
- 105 Polling locations
  - 23 Early Voting Locations
  - 82 Election Day Locations





#### **EARLY VOTING**

- 23 Early Voting Sites with over 2,200 hours of operation
- 102 Early Voting poll workers hired
- 215 ICX Prime Voting Tablets used for Early Voting





#### **ELECTION DAY**

- 82 Election Day locations
  - Historic locations: Hungry Valley and the Pyramid Lake Tribal Office
- 345 Election Day poll workers hired
- 812 ICX Prime Voting Tablets used for Election Day





#### **ABSENTEE/MAIL IN BALLOTS**

- 21,772 Issued
- 19,696 Returned
- 3 ICC (Image Cast Central) Tabulators and 2 Adjudication Stations used
- 2 Duplication Boards
- First in the Country to use 2 page ballot with this new system





### **County Workers**

- 32 County employees at the polls
- 18+ technology services employees who participated in Pre-LAT (Logic and Accuracy testing) and provided troubleshooter/tech support in the field
- 5 County employees who worked in our call center on election day
  - THANK YOU FOR VOLUNTEERING! We couldn't have done it without you.



### **Special Thanks to Our Technology Services Department**

#### **Pre-LAT**

Joellie Williams
Parporn Metharom
Kelly Hvegholm
Dan Simpson
Brian Takemoto
Laura Martinez,
(Juvenile Services)

#### **Early Voting**

David Erickson
Michael Roehr
Roosevelt Wilkins
Lona Tette
Jennifer Sweezey
Parporn Metharom
Dan Simpson
Brian Takemoto

#### **Election Day Help**

David Erickson
Michael Roehr
Regine Mercado
Jeffrey Bell
Roosevelt Wilkins
Lona Tette
Perry Higginbotham
Jennifer Sweezey
Parporn Metharom
Dan Simpson
Brian Takemoto

#### **Election Night Help**

Paul Burr Kobe Harkins Emily Lee

#### **Miscellaneous**

Roy King Brad Bauchman Jason Bogal





### **Special Thanks All of our Volunteers**

# A VERY SPECIAL THANKS TO ALL THE EARLY VOTING AND ELECTION DAY WORKERS!



# Poll Worker Hotline

Gwen Hunter
Bob Thomas
Nick Hugi
Jimanda Holloway

#### **Voter Call Center**

Kim Novotny Brandon Rhoades Heidi Mittelstaedt-Nelson William Mantle Koelyn Rollison

#### **Voter Support**

Will Thompson





#### POST-ELECTION ACTIVITY

- Post election audit completed Saturday, November 10<sup>th</sup> by the Accuracy Certification Board (ACB)
  - Current Certification Board Members are: Greg Neuweiler, Jean Stoess, Steve Davidek, and Norm Schiff
- Provisional Ballots have been processed 11 provisional ballots were cast of the 114 submitted
- Reconciliation completed with no unexplained errors
- Final abstract has been printed and vote history posted



### **VVPAT AUDIT**

All of the ICX Prime Voting Tablets listed were audited by the Accuracy Certification Board (ACB) on Saturday, November 10<sup>th</sup>. The VVPAT Audit (NAC 293.255) requires that at least 2% or 20 voting machine's paper audit trails be reviewed for accuracy (whichever is greater). Our ACB chose to audit 24 machines to review.

This is done by scanning the QR codes for each copy of the ballot cast. Those are totaled and compared to the print-out from the results flash drive. The ACB also reviews at least two sets of individual votes cast visually and compares that to the VVPAT to make certain the QR code for each ballot choices are being accurately reflected.

No errors were found.





#### **VVPAT AUDIT**

Locations and Machines randomly chosen by the Accuracy Certification Board

WC0196 – Aspen Grove Community Center

WC0865 - Aspen Lodge at Sierra Can

WC0875 - Brookdale Northwest

WC0876 – Caughlin Ranch Homeowners Assoc.

WC0885 – Center for Spiritual Living

WC0232 – Damonte Ranch High

WC0341 – Dodson Elementary

WC0355 – Donner Springs Elementary

WC0896 - Five Star Premier Residences of Reno

WC0646 – Galena High

WC0911 – Hungry Valley Community Center

WC0204 - Hunsberger Elementary

WC0665 - Incline Village Middle

WC0422 - McQueen High

WC0725 – North Valleys High

WC0738 - O'Brien Middle

WC0934 – Pine Middle

WC0511 – Shoppers Square

WC0962 – Sky Peaks

WC0523 – Somersett Town Center

WC0966 – South Valley VFD & Community

Center

WC0994 – Verdi Elementary School

WC0998 – Washoe County Regional Shooting


Facility

WC0851 – Yvonne Shaw Middle



# Areas of Improvement Since the Primary

- Fled voters LED Lights
- NO Ballot Display issues reported
- Enhanced Voter Privacy
- Better poll worker training with more hands on time was received positively
- How to vote using the new ICX Prime video





### **Areas for Review for Future Elections**

- Sample Ballot formatting/printing
- More polling locations for our growing Community
- How to recruit more poll workers
- Need for more equipment and staff in future
- Other: Review poll worker and voter feedback we are always looking to improve



### What's Next?

- Post election clean up
- Post election poll worker surveys
- Voter feedback review
- 2019 Legislative Session



### STAFF INTRODUCTIONS – Team ROV

- ➤ **Heather Carmen** Assistant Registrar of Voters
- ➤ Cate Salim Equipment Supply Manager/Polling Place Coordinator
- > Sara Warr Absent Ballot Coordinator
- > Jon Brown Poll Worker Recruiter and Trainer
- ➤ Michael Chavez Front Office and Correspondence Manager
- ➤ Brian Takemoto Technology Services (Responsible for everything)
- ➤ Dan Simpson Technology Services (survived our madness for the second time)



### **THANK YOU:**

- To Technology Services for the incredible support we received for this General election. We would not have made it through the 2 week Pre-LAT process, early voting, or election day without them supporting us again.
- County volunteer poll workers they are the cream of the crop
- Our Volunteer poll workers who work so hard to ensure the integrity of our electoral process
- Early Voting poll workers who endure two grueling weeks with a smile and eager to come back time and again to serve our community
- All the departments that came together to lend their assistance to our office to ensure that the General Election was a success!
- To our voters who appeared to vote to make this Mid-Term General election the highest Mid-term turnout we have had in the last 20 years.



# Voter Registration and Elections Administration Thank You



**Questions?**